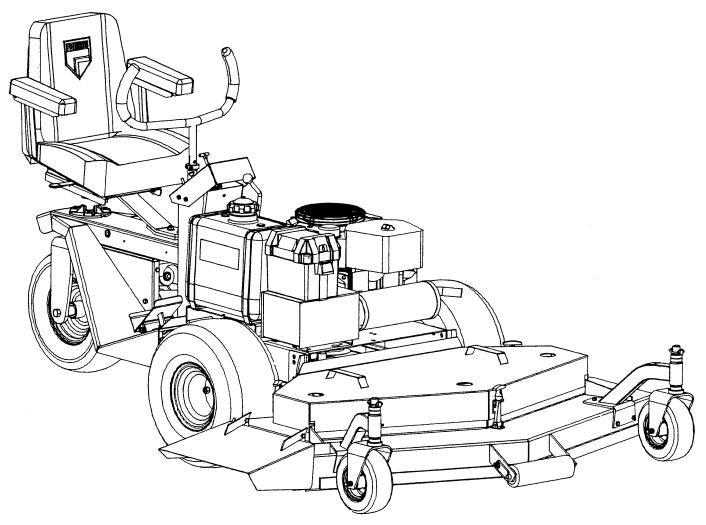
FERRIS

ILLUSTRATED PARTS MANUAL

Hydro Drive Rider Commercial Mower



MODELS:

H2220K H2222K

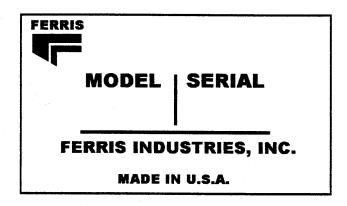
CUTTER DECKS:

R52 R61 Ferris Industries, Inc. 5375 N. Main Street Munnsville, NY 13409

Manual No. 22188
Beginning Serial No. 7541
Printed in USA
December 1997

TABLE OF CONTENTS

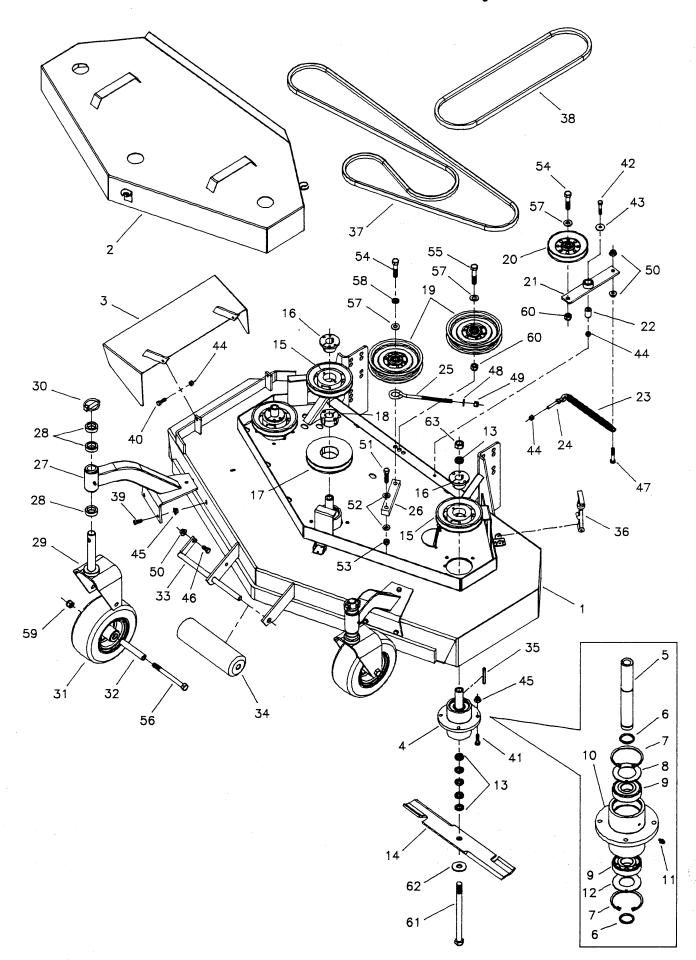
52" Cutter Deck Assembly	Page 1-2
61" Cutter Deck Assembly	3-4
Engine Deck Assembly	5-6
Transmission Assembly	7-8
Rider Frame Assembly	9-10
Electrical Schematic	11-12
Replacement Decals	13-14



NOTE:

To insure that the correct parts for your machine are ordered and shipped, please be sure to use the parts book and pages that specifically cover your machine. Whenever in doubt, include the serial number along with the part numbers. For future reference, fill in the model and serial number of your machine in the space provided above.

WARNING: THOROUGHLY READ OPERATOR'S MANUAL AND COMPLETELY ASSEMBLE ALL LOOSE PARTS BEFORE OPERATING MOWER. DO NOT OPERATE YOUR MOWER UNLESS ALL PARTS ARE ATTACHED AND IN GOOD WORKING ORDER. KEEP YOUR MOWER IN GOOD REPAIR AT ALL TIMES.



DESCRIPTION

Washer, 7/16" SAE

Washer, 1/2" SAE Washer, 1/2" Lock

Washer, 5/8" USS Nut, 5/8-11 Hex

Nut, 3/8-16 Serrated Flange Bolt, 7/16-20 x 1-3/4" GD.5

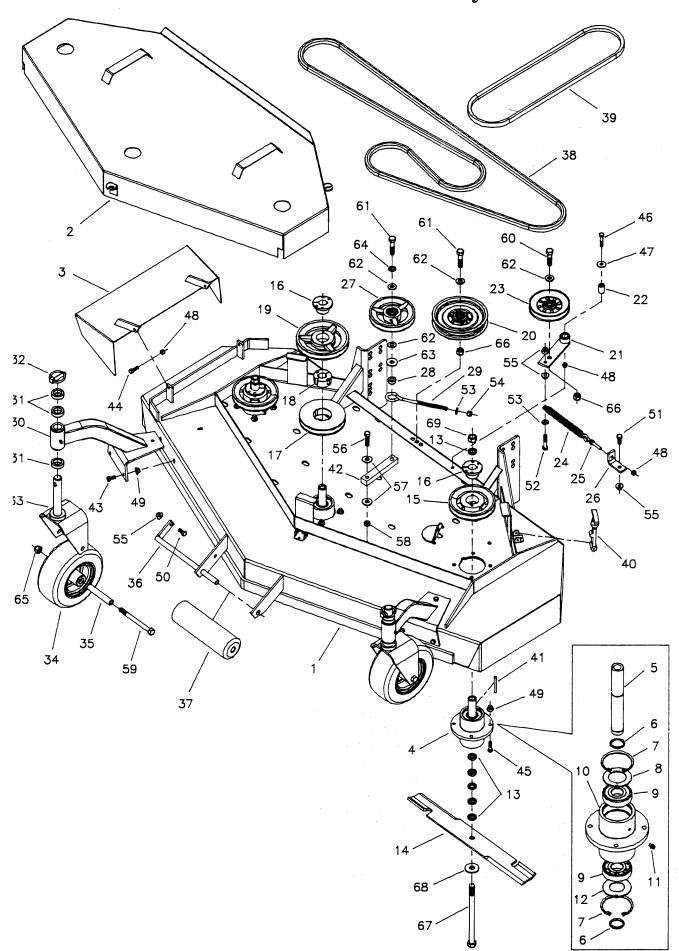
Nut, 7/16-20 Hex Nylon Lock Bolt, 1/2-20 x 2-1/4" GD.5 Bolt, 1/2-20 x 2-1/2" GD.5 Bolt, 1/2-13 x 5-1/2" GD.5

Nut, 1/2-13 Hex Nylon Lock Nut, 1/2-20 Hex Nylon Lock Bolt, 5/8-11 x 9-1/2" GD.5

52" Cutter Deck Assembly

REF. NO.	PART NO.	DESCRIPTION	REF. NO.	PART NO.
1	1530843	52" Cutter Deck	50	8825128
2	1530845	52" Guard	51	1525016-14
3	1541668	Chute, Discharge	52	8825157
4	1530301	Spindle Assembly	53	1525094
5	1541480	Shaft, Spindle	54	1525018-16
6	1520864	Snap Ring, External	55	1525018-18
7	1520866	Snap Ring, Internal	56	1525017-44
8	1541653	Spindle Washer-Top	57	8825158
9	1520828	Bearing	58	8825173
10	1530293	Housing, Spindle	59	1525056
11	8820095	Grease Fitting	60	8825098
12	1541672	Spindle Washer-Bottom	61	1525019-76
13	1541477	Spacer, Blade	62	8825159
14	1521227	Blade, 18"	63	1525040
15	1520814	Pulley, Spindle		
16	1520819	Bushing, Tapered Hub		
17	1522159	Pulley, Taper Lock		
18	1522160	Bushing, Taper Lock		
19	1521096	Pulley, Backside Idler		
20	1521097	Pulley, V-Idler		
21	1542338	Arm, Idler w/ Bushing		
****	1520876B	Bushing, Brass		
22	1542134	Spacer, Pivot		
23	1521103	Spring, Extension		
24	1525141-26	Eyebolt		
25	1521811	Eyebolt		
26	1544610	Arm, Idler		
27	1543887	Mount, Deck Caster		
	1521541	Bushing, Flange		
	1521728	Grease Fitting		
28	1541476	Spacer, Caster		
29	1541702	Yoke, Caster		
30	8820655	Pin, Lynch		
31	1521181	Tire, Caster		
32	1541657	Axle, Caster Wheel		
33	1541655	Pin, Roller Mount		
34	1520785	Roller		
35	1550407-9	Key, 1/4" Sq. x 2-1/2"		
36	1520841-1	Latch, Rubber		
37	1521297	Belt, Spindle		
38	1521298	Belt, Deck Drive		
39	8825011-6	Bolt, 5/16-18 x 3/4" GD.5		
40	8825011-8	Bolt, 5/16-18 x 1" GD.5		
41	1525011-10	Bolt, 5/16-18 x 1-1/4" GD.5		
42	8825011-14	Bolt, 5/16-18 x 1-3/4" GD.5		
43	8825164	Washer, 5/16" Fender		
44	8825057	Nut, 5/16-18 Hex Nylon Lock		
45	8825139	Nut, 5/16-18 Lg. Serrated Flange		
46	8825013-6	Bolt, 3/8-16 x 3/4" GD.5		
47	1525013-16	Bolt, 3/8-16 x 2" GD.5		
48	8825156	Washer, 3/8" SAE		
49	8825096	Nut, 3/8-16 Hex Nylon Lock		

61" Cutter Deck Assembly

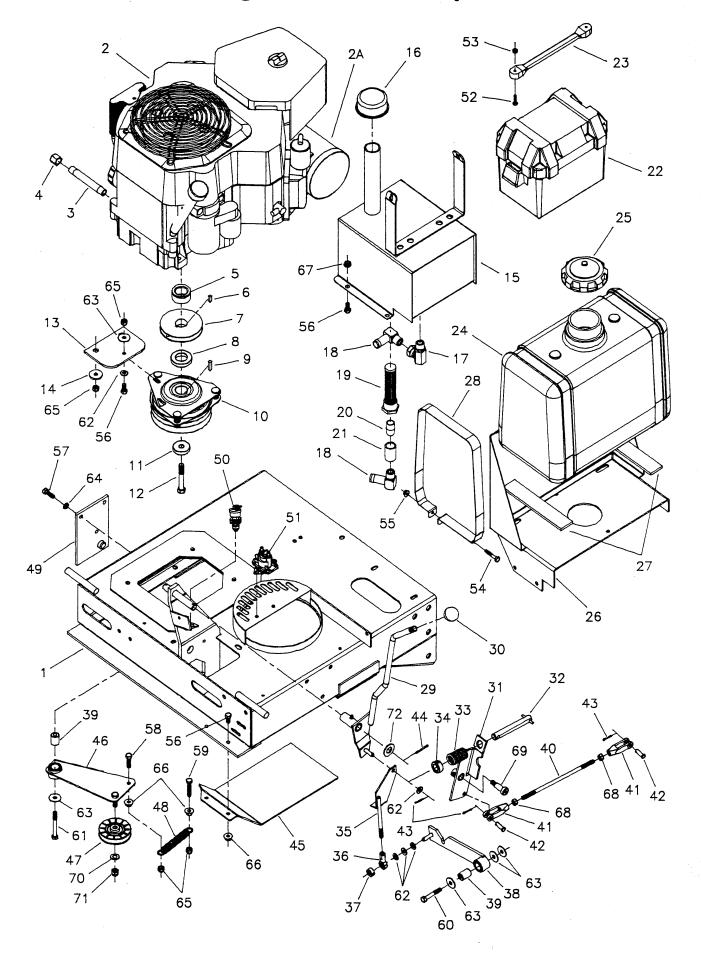


61" Cutter Deck Assembly

REF. NO.	PART NO.	DESCRIPTION
1	1530820	61" Cutter Deck
2	1530822	61" Guard
3	1541668	Chute, Discharge
4	1530301	Spindle Assembly
5	1541480	Shaft, Spindle
6	1520864	Snap Ring, External
7 .	1520866	Snap Ring, Internal
8	1541653	Spindle Washer-Top
9	1520828	Bearing
10	1530293	Housing, Spindle
11	8820095	Grease Fitting
12	1541672	Spindle Washer-Bottom
13	1541477	Spacer, Blade
14	1520842	Blade, 21"
15	1520814	Pulley, Spindle
16	1520819	Bushing, Tapered Hub
17	1522159	Pulley, Taper Lock
18	1522160	Bushing, Taper Lock
19	1520815	Pulley, Spindle
20	1521096	Pulley, Backside Idler
21	1542145	Arm, Idler w/ Bushing
	1520876B	Bushing, Brass
22	1542134	Spacer, Pivot
23	1521097	Pulley, V-Idler
24	1521103	Spring, Extension
25	1525141-26	Eyebolt
26	1542142	Anchor, Spring
27	1530819	Idler Pulley Assembly
-	1541481	Pulley, Idler
	1520827	Bearing
	1520870	Insert, Bearing
-	1520865	Snap Ring, Internal
28	1544609	Spacer, Idler
29	1521811	Eyebolt, 3/8" x 8"
30	1543887	Mount, Deck Caster
	1521541	Bushing, Flange
	1521728	Grease Fitting
31	1541476	Spacer, Caster
32	8820655	Pin, Lynch
33	1541702	Yoke, Caster
34	1521181	Tire, Caster
35	1541657	Axle, Caster Wheel
36	1541655	Pin, Roller Mount
37	1520785	Roller
38	1520824	Belt, Blade Spindle
39	1521063	Belt, Deck Drive
40	1520841-1	Latch, Rubber
41	8850407-9	Key, 1/4" Sq. x 2-1/2"
42	1544610	Arm, Idler

EF. NO.	PART NO.	DESCRIPTION
43	8825011-6	Bolt, 5/16-18 x 3/4" GD.5
44	8825011-8	Bolt, 5/16-18 x 1" GD.5
45	1525011-10	Bolt, 5/16-18 x 1-1/4" GD.5
46	8825011-14	Bolt, 5/16-18 x 1-3/4" GD.5
47	8825164	Washer, 5/16" Fender
48	8825057	Nut, 5/16-18 Hex Nylon Lock
49	8825139	Nut, 5/16-18 Large Serrated Flange
50	8825013-6	Bolt, 3/8-16 x 3/4" GD.5
51	8825013-8	Bolt, 3/8-16 x 1" GD.5
52	1525013-16	Bolt, 3/8-16 x 2" GD.5
53	8825156	Washer, 3/8" SAE
54	8825096	Nut, 3/8-16 Hex Nylon Lock
55	8825128	Nut, 3/8-16 Serrated Flange
56	1525016-14	Bolt, 7/16-20 x 1-3/4" GD.5
57	8825157	Washer, 7/16" SAE
58	1525094	Nut, 7/16-20 Hex Nylon Lock
59	1525017-44	Bolt, 1/2-13 x 5-1/2" GD.5
60	1525018-16	Bolt, 1/2-20 x 2" GD.5
61	1525018-18	Bolt, 1/2-20 x 2-1/4" GD.5
62	8825158	Washer, 1/2" SAE
63	1525150	Washer, 1/2" USS
64	8825173	Washer, 1/2" Lock
65	1525056	Nut, 1/2-13 Hex Nylon Lock
66	8825098	Nut, 1/2-20 Hex Nylon Lock
67	1525019-76	Bolt, 5/8-11 x 9-1/2" GD.5
68	8825159	Washer, 5/8" USS
69	1525040	Nut, 5/8-11 Hex

Engine Deck Assembly



Engine Deck Assembly

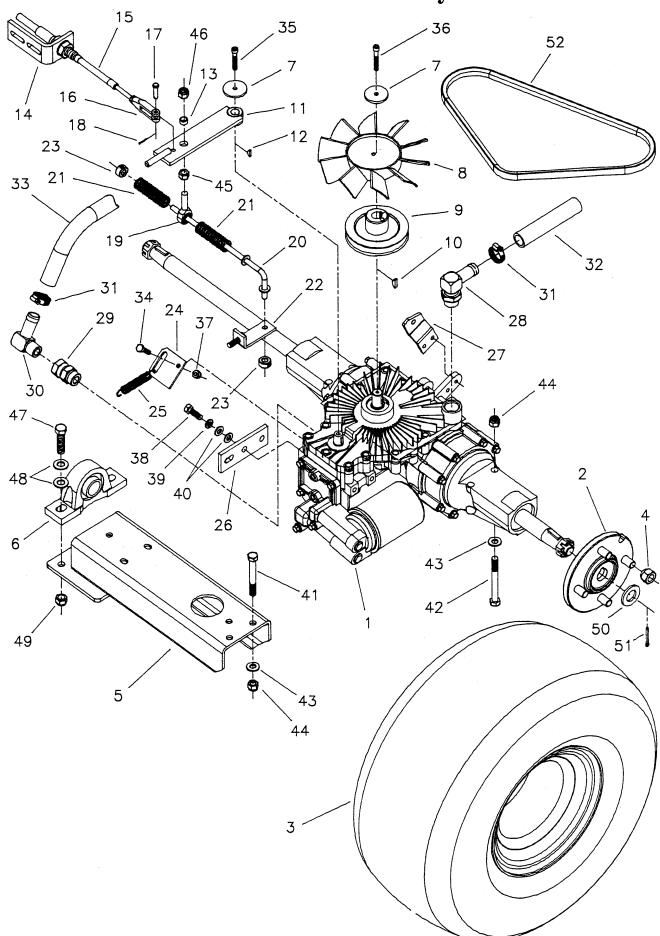
REF. NO.	PART NO.	DESCRIPTION
1	1530775	Engine Deck
2	1521531	Engine, Kohler 20hp
	1521532	Engine, Kohler 22hp
2A	1522161	Muffler, Kohler (22hp only)
3	1521707	Nipple, 3/8" NPT x 4-1/2"
4	1521466	Cap, 3/8" NPT
5	1542840	Spacer, Crank Shaft
6	1550407-10	Key, 1/4" Sq. x 5/8"
7	1542302	Pulley, Crank Shaft
8	1542304	Spacer, Clutch
9	1550407-1	Key, 1/4" Sq. x 1"
10	1521145	Clutch, Electric
11	1542132	Washer, Clutch Retaining
12	1543626	Bolt, Dri-Lock
13	1543636	Pad, Clutch Mount
14	1544617	Washer, Clutch Anchor
15	1530789	Hydro Tank Assembly
	1530774	Hydro Tank
16	1521871	Breather
17	1521132	Fitting, 90° 1/2" NPT Swivel
18	1521160	Fitting, 90° 1/2" NPT
19	1521082	Strainer, In-Line
20	1521163	Nipple, 1/2" NPT Close
21	1520985	Coupler, 1/2" NPT
22	1521666	Box, Battery
23	1521670	Strap, Rubber
24	1521868	Tank, 6 Gallon Fuel
	1522151	Grommet, Fuel Shut Off Valve
25	1522158	Cap, Gas
26	1544692	Mount, Fuel Tank
27	1521877	Pad, Rubber Mount
28	1544693	Strap, 6 Gal. Fuel Tank
29	1530919	Brake Lever
30	1521733	Knob
31	1543971	Brake Rocker Arm
32	1543982	Bar, Spring
33	1521667	Spring, Compression
34 25	8810477	Collar, 5/8" Set
35	1543972	Brake Lock
36 37	1521146	Ball Joint, 5/16" Female
37 39	8820047	Collar, 5/16" Set
38	1542317 1520876B	Neutral Lock w/ Bushing
39	1542134	Bushing, Brass
40	1543976	Spacer, Pivot
41	1520979	Rod, Brake Linkage
42	1525213-8	Clevis, 5/16" Plastic
43	1525213-6	Pin, Clevis
43 44	1525201-0	Pin, Cotter
44 45	1544616	Pin, Cotter Plate, Skid
46	1542169	
	1520876B	Idler Arm w/ Bushing Bushing, Brass
47	1543627	Pulley, Idler
48	1520807	Spring, Extension
-70	1520007	Shring, Extension

REF. NO.	PART NO.	DESCRIPTION
49	1541582-L	Bracket, Pivot-Left
***	1541582-R	Bracket, Pivot-Right (not shown)
50	1521522	Switch, Plunger
51	1521886	Solenoid, Starter
52	1525270	Screw, #10-24 x 1" Phillips Head
53	1525271	Nut, #10-24 Hex Nylon Lock
54	8825010-12	Bolt, 1/4-20 x 1-1/2" GD.5
55	8825126	Nut, 1/4-20 Hex Serrated Flange
56	8825011-6	Bolt, 5/16-18 x 3/4" GD.5
57	8825011-8	Bolt, 5/16-18 x 1" GD.5
.58	8825055-10	Bolt, 5/16-18 x 1-1/4" TFL GD.5
59	8825055-14	Bolt, 5/16-18 x 1-3/4" TFL GD.5
60	8825011-16	Bolt, 5/16-18 x 2" GD.5
61	1525011-24	Bolt, 5/16-18 x 3" GD 5
62	1525155	Washer, 5/16" SAE
63	8825164	Washer, 5/16" Fender
64	8825170	Washer, 5/16" Lock
65	8825057	Nut, 5/16-18 Hex Nylon Lock
66	8825139	Nut, 5/16-18 Hex Lg. Serrated Flange
67	8825127	Nut, 5/16-18 Hex Sm. Serrated Flange
68	8825033	Nut, 5/16-24 Hex
69	1525223	Bolt, 3/8-16 - 1/2" Dia. x 1" Shoulder
70	8825156	Washer, 3/8" SAE
71	8825096	Nut, 3/8-16 Hex Nylon Lock
72	1525281	Washer, 5/8" SAE

ADDITIONAL PARTS NOT SHOWN:

- 1550831-28 Fuel Line, 28" Long (tank to filter)
- 1521178-3 Filter, Fuel
- 1520835 Clamp, Hose (for fuel line)
- 1550833-24 Wire Loom, 24" Long (covers fuel line #1550831-28)

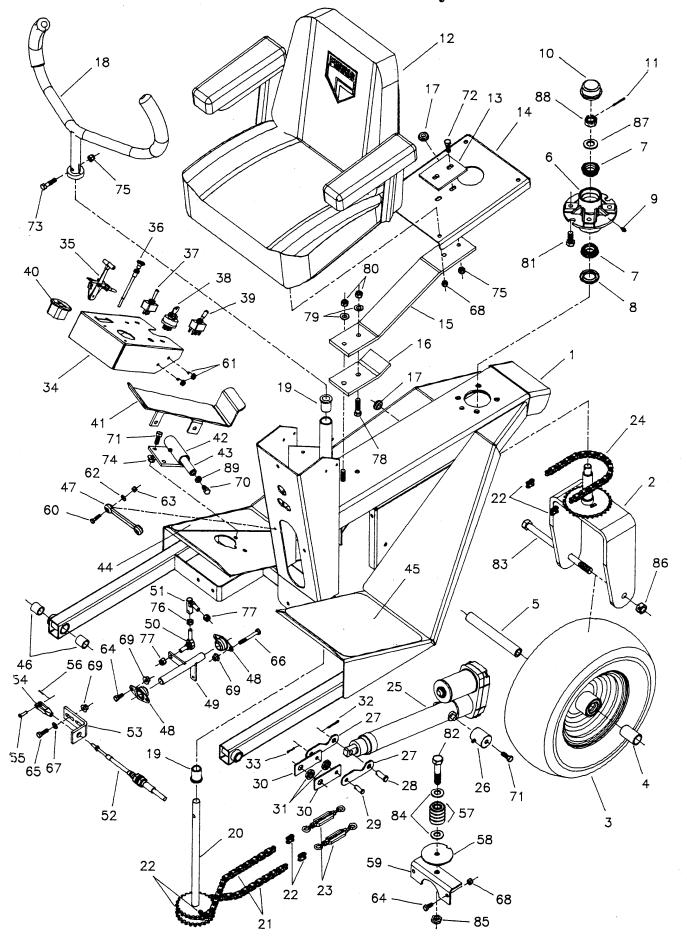
Transmission Assembly



Transmission Assembly

REF. NO.	PART NO.	DESCRIPTION
1	1522164	Transmission
	1521068-1	Oil Filter
	1522183	Nut, Hex Slotted
	1522184	Key, Woodruff
2	1522165	Hub, 4 Bolt Tapered
3	1521094	Tire, 20" Drive
4	8820601	Nut, Lug
5	1543675	Support, Axle
6	1521095	Bearing
7	1544577	Washer, Fan Retaining
8	1521081	Fan
9	1543647	Pulley, Transmission Input
10	1521839	Key, Hi-Pro Woodruff
11	1542319	Arm, Stroke
12	8820149	Key, Woodruff
13	1541930	Spacer
14	1542170	Bracket, Cable
15	1521089	Cable, Speed Control
16	1521104	Clevis, Plastic
17	1525212-8	Pin, Clevis
18	1525204-4	Pin, Cotter
19	1521124	Ball Joint, 3/8" Male
20	1542329	Rod, Neutral Spring
21	1521102	Spring, Compression
22	1542328	Bracket, Neutral
23	8820047	Collar, 5/16" Set
24	1543671	Lever, Dump Valve
25	1520639	Spring, Extension
26	1542177	Bracket, Transmission Support
27	1543674	Lever, Brake
28	1521161	Fitting, 90° 7/8" O-Ring
29	1521166	Fitting, Straight 7/8" O-Ring Swivel
30	1521160	Fitting, 90° ½" NPT
31	1521164	Clamp, #10 Hose
32	1550836-4.87	Hose, Inlet
33	1550836-14.75	Hose, Return
34	8825010-8	Bolt, 1/4-20 x 1" GD.5
35	1525269	Bolt, 1/4-20 x 1-1/2" Allen Head w/ Patch
36 37	1525268	Bolt, ¹ / ₄ -20 x 1- ³ / ₄ " Allen Head w/ Patch
37	8825095	Nut, ¹ / ₄ -20 Hex Nylon Lock
38	8825011-8	Bolt, 5/16-18 x 1" GD.5
39	8825170	Washer, 5/16" Lock
40	1525155	Washer, 5/16" SAE
41 42	8825013-24	Bolt, 3/8-16 x 3" GD.5
42	8825013-28 1525293	Bolt, 3/8-16 x 3-1/2" GD.5
43 44	8825096	Washer, 3/8" GD.9
45	8825035	Nut, 3/8-16 Hex Nylon Lock
45 46	8825097	Nut, 3/8-24 Hex
46 47	1525016-14	Nut, 3/8-24 Hex Nylon Lock
48	8825157	Bolt, 7/16-20 x 1-3/4" GD.5
48 49	1525094	Washer, 7/16" SAE
50	1525160	Nut, 7/16-20 Hex Nylon Lock Washer, ¾" SAE
51	1525203-10	Pin, Cotter
52	1521105	Belt, Hydro Drive
	1021100	Delt, Hydro Dilve

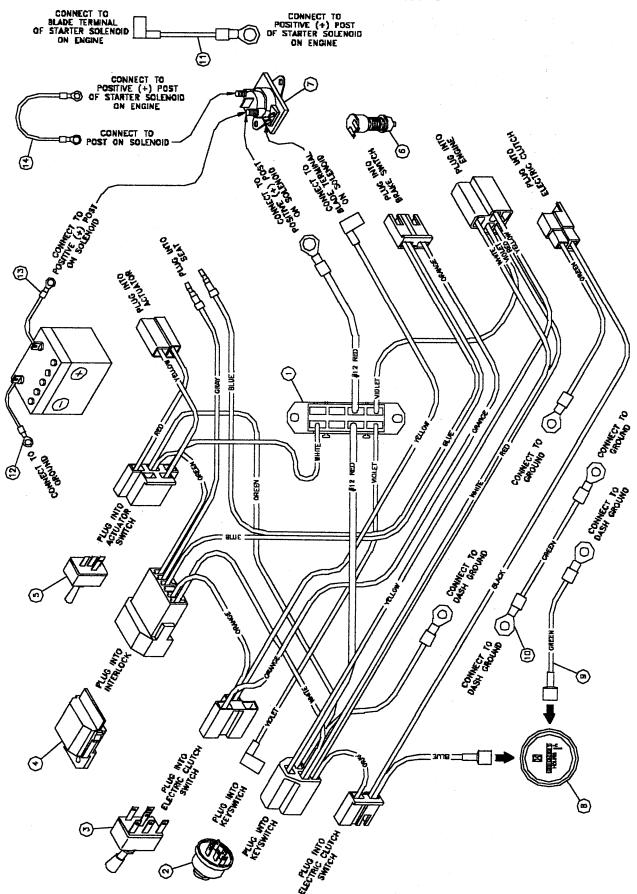
Rider Frame Assembly



Rider Frame Assembly

REF. NO.	PART NO.	DESCRIPTION	REF. NO.	PART NO.	DESCRIPTION
1	1530770	Trailer Weldment	52	1521089	Cable, Speed Control
2	1542127	Mount, Steering Tire	53	1542170	Bracket, Cable
3	1521150	Tire, Steering	54	1521104	Clevis, Plastic
4	1542315	Spacer, Axle	55	1525212-8	Pin, Clevis
5	1542314	Axle, Steering Tire	56	1525204-4	Pin, Cotter
6	1542110	Hub, Steering	57	1521882	Bearing, Roller
7	1520884	Bearing, Tapered Roller	58	1543652	Washer, Chain
8	1521072	Seal, Grease	59	1544627	Mount, Chain Roller
9	8820095	Grease Fitting	60	8825010-8	Bolt, 1/4-20 x 1" GD.5
10	1521073	Cap, Dust	61	1525279-6	Bolt, 1/4-20 x 3/4" Self Tapper
11	1525203-10	Pin, Cotter	62	8825154	Washer, 1/4" SAE
12	1522167	Seat	63	8825095	Nut, 1/4-20 Hex Nylon Lock
13	1541522	Support, Seat Plate	64	8825011-6	Bolt, 5/16-18 x 3/4" GD.5
14	1542082	Plate, Seat	65	8825011-8	Bolt, 5/16-18 x 1" GD.5
15	1541836	Spring, Seat	66	8825011-20	Bolt, 5/16-18 x 2-1/2" GD.5
16	1542252	Support, Seat Spring	67	1525155	Washer, 5/16" SAE
17	1521077	Grommet, 1/2"	68	8825057	Nut, 5/16-18 Hex Nylon Lock
18	1530314	Steering Handle Assembly	69 70	8825139	Nut, 5/16-18 Serrated Flange-Large
	1520837 8820602	Grip, Foam	70 71	8825013-6	Bolt, 3/8-16 x 3/4" GD.5
 19	1520823	Collar, 1" Split	71	8825013-8	Bolt, 3/8-16 x 1" GD.5
20	1542087	Bushing, Flange Shaft, Steering Sprocket	72 73	8825013-10	Bolt, 3/8-16 x 1-1/4" GD.5
21	1510673-31	Chain, Roller - 31 Links	73 74	8825013-12	Bolt, 3/8-16 x 1-1/2" GD.5
22	8810674	Connector, Chain Link	74 75	8825128 8825096	Nut, 3/8-16 Serrated Flange
23	1542090	Turnbuckle	76	1525035	Nut, 3/8-16 Hex Nylon Lock Nut, 3/8-24 Hex
24	1510673-35	Chain, Roller - 35 Links	7 0 77	1525097	Nut, 3/8-24 Hex Nylon Lock
25	1543536	Actuator, Electric Lift	78	1525291-14	Bolt, 7/16-20 x 1-3/4" GD.8
26	1544082	Mount, Actuator	79	8825157	Washer, 7/16" SAE
27	1543677	Link, Actuator Lower	80	1525094	Nut, 7/16-20 Hex Nylon Lock
28	1543688	Pin, Clevis	81	1525018-10	Bolt, 1/2-20 x 1-1/4" GD.5
29	1525214-8	Pin, Clevis	82	1525280-24	Bolt, 5/8-11 x 3" GD.5
30	1544618	Link, Actuator	83	1525019-76	Bolt, 5/8-11 x 9-1/2" GD.5 Plain
31	1541477	Spacer, Blade	84	1525281	Washer, 5/8" SAE
32	1525203-10	Pin, Cotter	85	1525282	Nut, 5/8-11 Hex Nylon Jam
33	1525201-6	Pin, Cotter	86	8825103	Nut, 5/8-11 Hex Side Lock
34	1544212	Dash	87	1525160	Washer, 3/4" SAE
35	1521662	Cable, Throttle	88	1525104	Nut, 3/4-16 Hex Slotted
36	1521675	Cable, Choke			
37	1521734	Switch, Actuator			
38	1520927	Switch, Ignition			
39	1521545	Switch, Electric Clutch			
40	1520060	Hour Meter			
41	1542185	Pedal, Foot Control			
42	1542281 1542137	Safety Walk			
42	1542137 1520875B	Mount, Foot Pedal Bushing, Brass			
43	1542147	Shaft, Pedal Pivot			
44	1542282	Safety Walk - Right			
45	1541774	Safety Walk - Right Safety Walk - Left			
46	1520876P	Bushing, Plastic			
47	1520959	Strap, Rubber			
48	1521098	Bearing, Bronze Flange			
49	1542184	Bell Crank			
50	1521049	Ball Joint, 3/8" Male Studded			
51	1520805	Ball Joint, 3/8" Female Studded			

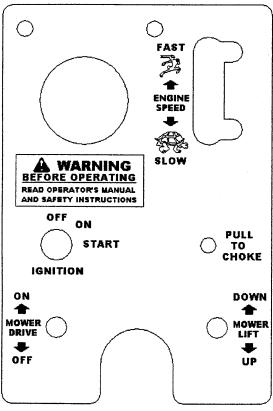
Electrical Schematic



Electrical Schematic

REF. NO.	PART NO.	DESCRIPTION
1	1531051	Rider Wire Harness
2	1520927	Switch, Key
3	1521545	Switch, Electric Clutch
4	1545152	Interlock Relay Harness
5	1521734	Switch, Electric Actuator
6	1521522	Switch, Plunger N.O.
7	1521886	Solenoid, Starter
8	1520060	Hour Meter
9	1544501	Hour Meter Ground Wire
10	1544502	Dash Ground Wire
11	1544731	Starter Jumper Wire
12	1521406	Negative (-) Battery Cable
13	1521542	Positive (+) Battery Cable
14	1544092	Starter Cable

Replacement Decals









Decal, Grease Daily 1521036



KEEP AWAY!

THROWN OBJECTS OR BLADE CONTACT CAN CAUSE SERIOUS INJURY OR DEATH.

> **KEEP DISCHARGE CHUTE AND** SHIELDS IN PLACE.


> > Decal, Danger-Keep Away 1520851

TO AVOID SERIOUS INJURY OR DEATH;

- READ & UNDERSTAND OPERATOR'S MANUAL, & FOLLOW ALL SAFETY PRECAUTIONS. (CONTACT DEALER FOR MARKIALS)
- DO NOT ATTEMPT TO DEFEAT ANY INTER-LOCK SYSTEMS
- KEEP SHIELDS & GUARDS IN PLACE.
- REMOVE KEY BEFORE DISMOUNTING
- DO NOT OPERATE MOWER IN VICINITY OF OTHER PERSONS. NO RIDERS.
- DO NOT ALLOW CHILDREN OR UNQUALI-FIED PERSONS TO RUN EQUIPMENT.
- * DECREASE SPEED WHEN TURNING.
 * CLEAR AREA TO BE MOWED OF DEBRIS.
- BE CAREFUL ON UNEVEN TERRAIN. DECREASE SPEED WHEN TURNING.
- * DO NOT MOW EXCESSIVELY STEEP
- SLOPES, (SE MANUAL FOR BETAILS)
 * DO NOT MOW IN REVERSE.

Decal, Warning

1520850

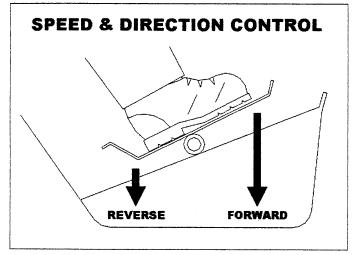


Decal, Hydro Drive 1521126



Decal, Warning-Power 8820337

Replacement Decals



Decal, Control Pedal 1521111

HYDRAULIC OIL RESERVOIR

PREMIUM HYDRAULIC OIL MOBIL DTE-26 OR

> ENGINE CRANKCASE OIL S.A.E. 20W-20

*<u>NEVER</u> FILL OIL RESERVOIR MORE THAN 3/4 FULL

> Decal, Oil Reservoir 1521114

SPEED & DIRECTION CONTROL

Decal, Speed & Direction 1521112

Commercial

Decal, Commercial 1520846

ProCut

Decal, Pro Cut 1521300

FERRIS

Decal, Ferris (Text Only) 1520849 **52**

Decal, 52" 1521299

61

Decal, 61" 1521302

OF CHEN PARK-2

BRAK



Decal, Parking Brake 1521109



	•
). 25
	· · · · · · · · · · · · · · · · · · ·
	· ·